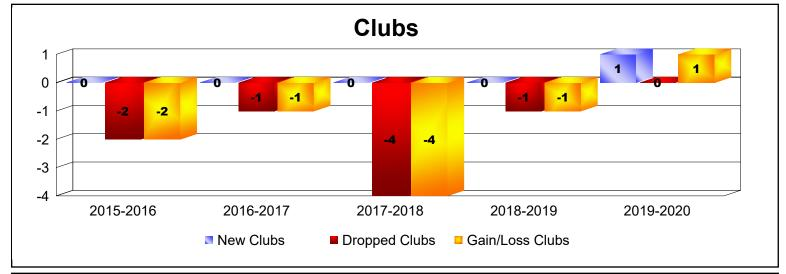
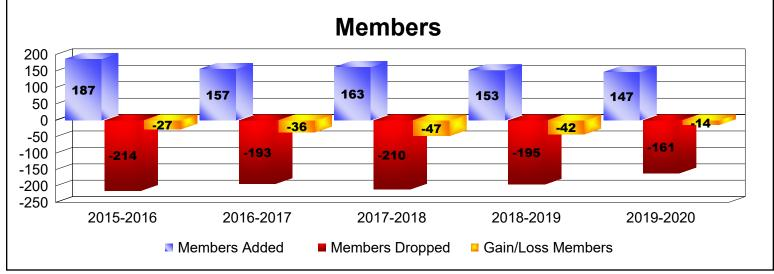
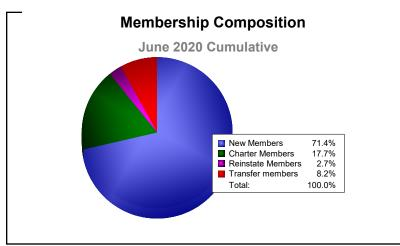
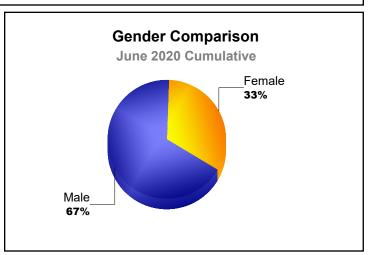
District 201W2 As of June 2020 Cumulative

Year	New Clubs	Dropped Clubs	Gain/ Loss Clubs	New Members	Charter Members	Reinstate Members	Transfer Members	Total Member Added	Total Members Dropped	Gain/ Loss Members
2015-2016	0	-2	-2	141	4	12	30	187	-214	-27
2016-2017	0	-1	-1	136	1	6	14	157	-193	-36
2017-2018	0	-4	-4	128	2	8	25	163	-210	-47
2018-2019	0	-1	-1	124	2	8	19	153	-195	-42
2019-2020	1	0	1	105	26	4	12	147	-161	-14
Average	0	-2	-1	127	7	8	20	161	-195	-33









MBR0065 Page 1 of 1 7/7/2020 3:39:39AM